

DATE:

CHECKED:

HRL-0100-1-9 HEATLESS DESICCANT AIR DRYER

AT20-502

GENERAL ARRANGEMENT

SHEET: 1 OF 2

В

TOLERANCES UNLESS OTHERWISE SPECIFIED:

FRACTIONS =± 1/4 "

ANGLES $=\pm$ 3° INCHES = \pm 1/2 "

FINISH = 250

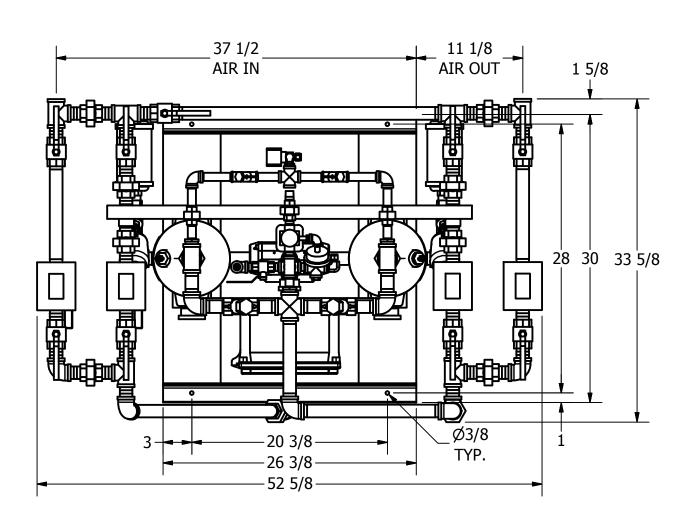
REV. ECO.

0847

В

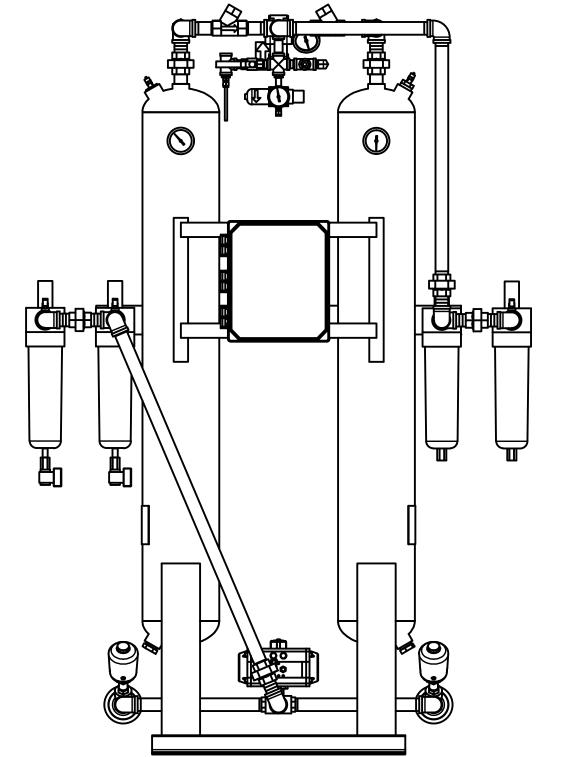
THE SPECIFICATIONS AND DRAWINGS DISCLOSED HEREIN ARE THE SOLE PROPERTY OF ALTEC AIR, AND SHALL NOT BE COPIED OR USED AS THE BASIS FOR SALE OR MANUFACTURE WITHOUT EXPRESS WRITTEN PERMISSION.

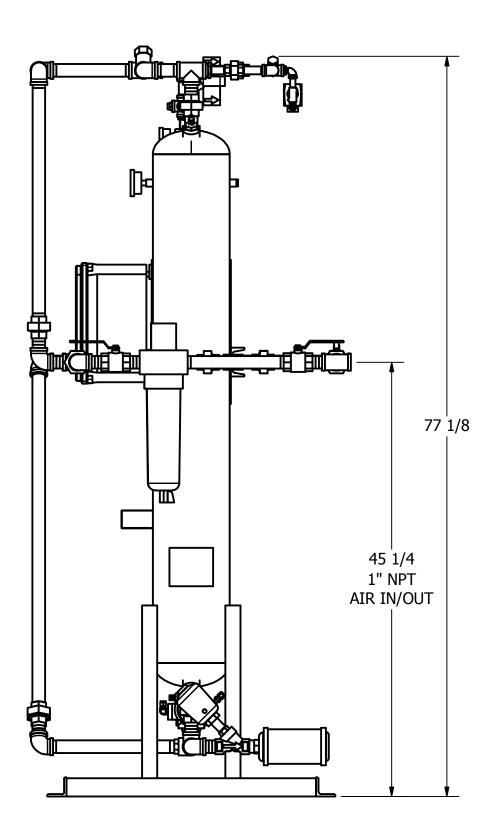
REVISION LOG		
DESCRIPTION	DATE	APPROVE
PRODUCTION UPDATES	4/2/2019	WS

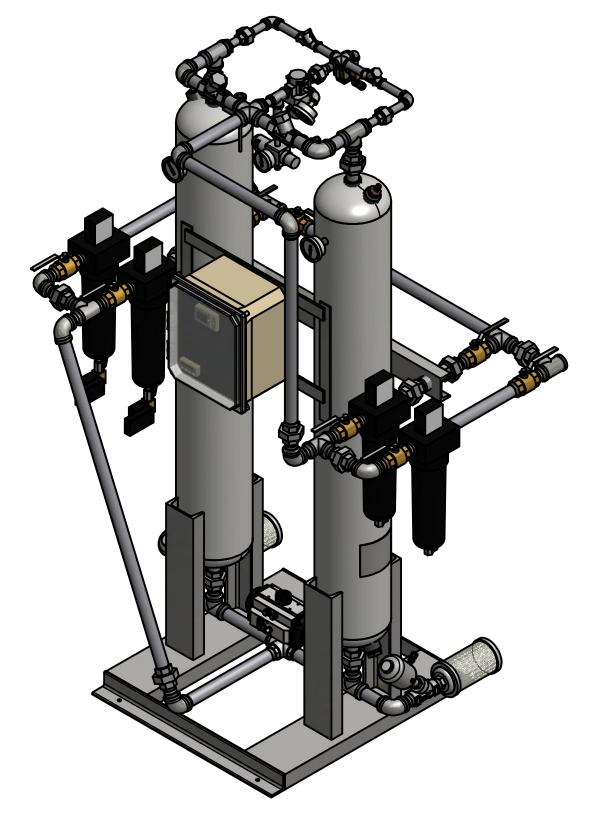


DRAWING NO.

SCALE: N/A







PRELIMINARY



DATE:

CHECKED:

HRL-0100-1-9 HEATLESS DESICCANT AIR DRYER **GENERAL ARRANGEMENT**

SHEET: 2 OF 2

AT20-502

OTHERWISE SPECIFIED: FRACTIONS =± 1/4 "

REV.

В

TOLERANCES UNLESS

ANGLES = \pm 3° INCHES = \pm 1/2 "

FINISH = 250

THE SPECIFICATIONS AND DRAWINGS DISCLOSED HEREIN ARE THE SOLE PROPERTY OF ALTEC AIR, AND SHALL NOT BE COPIED OR USED AS THE BASIS FOR SALE OR MANUFACTURE WITHOUT EXPRESS WRITTEN PERMISSION.

		REVISION LOG		
REV.	ECO.	DESCRIPTION	DATE	APPROVED
В	0847	PRODUCTION UPDATES	4/2/2019	WS
PARTS LIST				

QTY

2

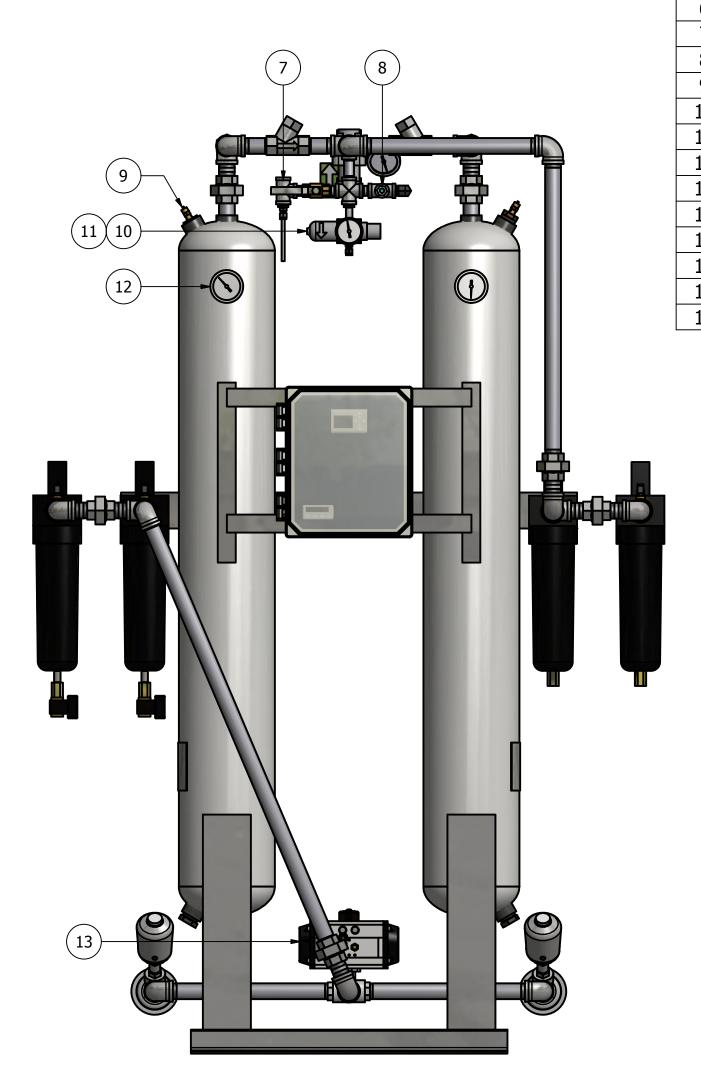
1

ITEM

1

DRAWING NO.

SCALE: N/A



PRESSURE REGULATOR, PURGE 2 PRESSURE GAUGE, PURGE 3 1 CHECK VALVE, PURGE 2 4 SOLENOID VALVE, REPRESS 5 1 COALESCER PRE-FILTER 6 2 DEW POINT MONITOR (OPTIONAL) 7 1 MOISTURE INDICATOR 8 1 2 RELIEF VALVE, TANKS 9 10 PRESSURE REGULATOR, CONTROL PRESSURE GAUGE, CONTROL 11 1 12 PRESSURE GAUGE, TANKS 2 13 1 3- WAY BALL VALVE, INLET PARTICULATE AFTER-FILTER 14 2 ANGLE BODY VALVE, EXHUAST 15 MUFFLER, EXHAUST 16 2 MANUAL BALL VALVE, BYPASS 17 9 18 120 LBS DESICCANT

DESCRIPTION

CHECK VALVE, OUTLET

PRELIMINARY